



Flanged Resistor 75 Watts, 50Ω



Resistive Element Thick film

Substrate Beryllium oxide ceramic

Cover Alumina ceramic

Mounting flange Copper, nickel plated per QQ-N-290

Leads 99% pure silver(.005 thick)

Features:

• DC - 1.5 GHz

75 Watts

BeO Ceramic

 Non-Nichrome Resistive Element

Welded Silver Leads

100% Tested

Electrical Specifications

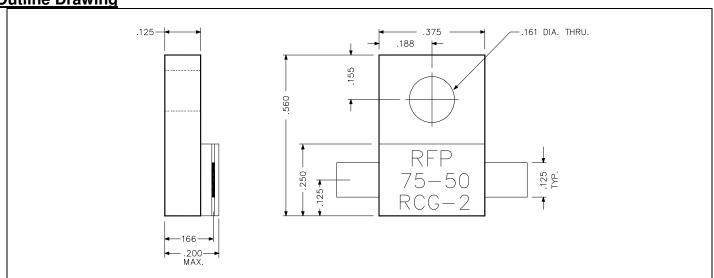
Resistance Range:50 ohms, $\pm 2\%$ Frequency Range;DC - 1.5 GHzPower:75 WattsCapacitance:4.2 pF typical

Note: Tolerance is ± 0.010 ", unless otherwise specified. Designed to meet of exceed applicable portions of MIL-E-5400. Operating temperature is -55 $^{\circ}$ C to 150 $^{\circ}$ C (see chart for derating temperatures).

All dimensions in inches.

Specifications subject to change with out notice.

Outline Drawing



75-50RCG-2 (097) Rev A



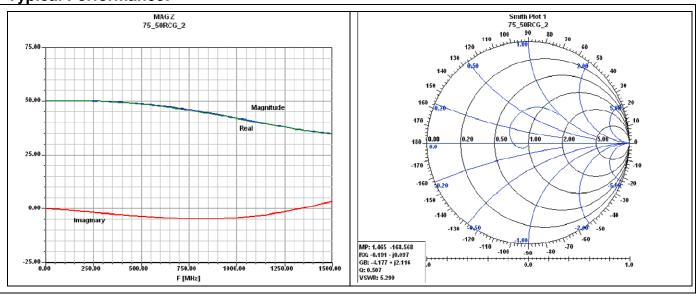


Available on Tape and Reel For Pick and Place Manufacturing. USA/Canada: (315) 432-8909 Toll Free: (800) 544-2414 Europe: +44 2392-232392






Typical Performance:



Power De-rating:

POWER DERATING POWER 100 75 RATED 50 25 Ы % 0 25 50 75 100 125 150 P.C.B. SOLDER INTERFACE TEMPERATURE-C

Mounting Footprint and Procedure:



75-50RCG-2 (097) Rev A

USA/Canada: Toll Free: Europe: (315) 432-8909 (800) 544-2414 +44 2392-232392

Available on Tape and Reel For Pick and Place Manufacturing.

