6 mm Square Long Travel SMD Light Touch Switches

# Type: EVQP0/EVQP1/EVQ9P



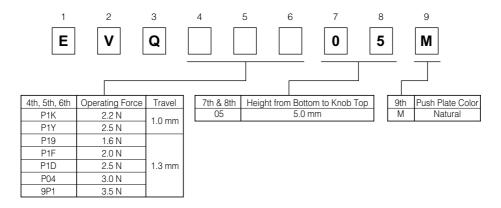
## ■ Features

- External dimensions: 6.0 mm×6.1 mm, Height 5.0 mm (Including the push plate)
- Steady and low contact resistance (100 m $\Omega$  max.)
- Excellent solderability (J-bent-type terminals)

### ■ Recommended Applications

- Operating switches for car electronic equipment.
- Input on operating switches for telephones, electronic musical instruments, etc.

### ■ Explanation of Part Numbers



#### ■ Specifications

Туре		Snap action/Push-on type SPST				
Electrical	Rating	10 μA 2 Vdc to 50 mA 12 Vdc (Resistive load)				
	Contact Resistance	100 m $\Omega$ max.				
	Insulation Resistance	100 M $\Omega$ min. (at 100 Vdc)				
	Dielectric Withstanding Voltage	250 Vac for 1 minute				
	Bouncing	10 ms max. (ON, OFF)				
Mechanical	Operating Force	1.6 N±0.5 N, 2.0 N±0.6 N 2.5 N±0.6 N 3.0 N±0.8 N 3.5 N±1.0 N	2.2 N±0.6 N 2.5 N±0.6 N			
	Travel	1.3 mm±0.2 mm	1.0 mm±0.2 mm			
Endurance	Operating Life	3.5 N type: 30000 cycles min. 1.6 N, 2.0 N, 2.2 N, 2.5 N, 3.0 N types: 100000 cycles min.				
Operating Ten	nperature	−40 °C to +85 °C				
Storage Temperature		-40 °C to +85 °C (Bulk) -20 °C to +60 °C (Taping)				
Minimum Quantity/Packing Unit		2000 pcs. Embossed Taping (Reel Pack)				
Quantity/Carton		10000 pcs.				

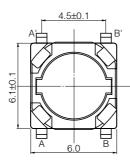
## ■ Dimensions in mm (not to scale)

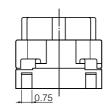
EVQP0

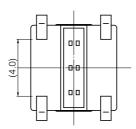
EVQP1

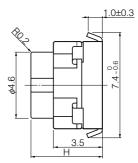
EVQ9P

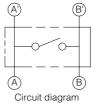
(Embossed Taping)

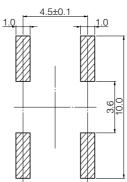










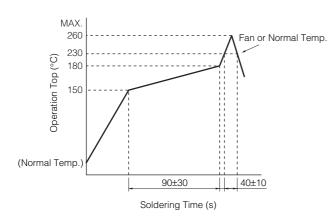


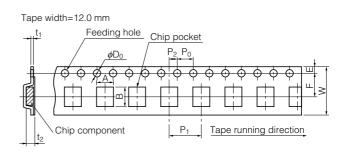
PWB land pattern for reference

Part Numbers	Operating Force	Travel	H=Height	Push Plate Color	Operating Life	
EVQP1K05M	2.2 N	1.0 mm	5.0 mm	Natural	100000 cycles	
EVQP1Y05M	2.5 N	1.0 mm	5.0 mm	Natural	100000 cycles	
EVQP1905M	1.6 N	1.3 mm	5.0 mm	Natural	100000 cycles	
EVQP1F05M	2.0 N	1.3 mm	5.0 mm	Natural	100000 cycles	
EVQP1D05M	2.5 N	1.3 mm	5.0 mm	Natural	100000 cycles	
EVQP0405M	3.0 N	1.3 mm	5.0 mm	Natural	100000 cycles	
EVQ9P105M	3.5 N	1.3 mm	5.0 mm	Natural	30000 cycles	

## ■Recommended Reflow Soldering Conditions

### Embossed Carrier Taping

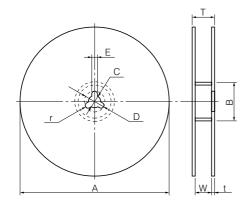




Unit: mm

									O 1 11 11 11 11				
Ī	Part No.	Height	А	В	W	F	E	P <sub>1</sub>	P <sub>2</sub>	P <sub>0</sub>	D₀ Dia.	t <sub>1</sub>	t <sub>2</sub>
	EVQP0 EVQP1 EVQ9P	5.0	6.4±0.2	7.9±0.2	12.0±0.3	5.5±0.1	1.75±0.10	8.0±0.1	2.0±0.1	4.0±0.1	1.5 <sup>+0.1</sup>	0.4±0.1	5.25±0.20

## Standard Reel Dimensions in mm (not to scale)



Item A		В	С	D	E			
Rate (mm) $\phi$ 370.0±2.0		φ50.0 min.	φ13.0±0.5	φ21.0±1.0	2.0±0.5			
Item	W	Т	t	r				
Rate (mm)	1/1 0 ± 1 5		1 0 to 3 0	10+05				