

High-Power LED Light Module

DATA SHEET Page 1 of 5

Product Overview

An electrically isolated star capable of delivering over 300 lumens per LED, the TFFC Star K2 offers greater application capabilites because of its size and ease of integration into fixtures and OEM applications. Using the popular LUXEON® K2 with TFFC emitter, LUXdrive designed the TFFC Star K2 with an identical footprint as the LUXEON® I and III and V Stars. Inherent electrical isolation means thermal interface materials are not required to be electrically insulative. The TFFC Star K2 is available in cool white, neutral white, and warm white. It also can be used with any of the 20mm optics available from LUXdrive.



Features

- ➤ Electrically isolated heat sinking surface
- Highest operating junction temperatures available
- Industry leading lumen performance, > 300 lumens in 6500K white
- ➤ Highest Drive Current 1500mA
- Low Thermal Resistance: 8.5°C/W¹ or less, including LED
- ➤ Industry's Best Lumen Maintenance: 50,000 hours life at 1000mA with 70% lumen maintenance, (Tj <= 120°C)
- Lead free, reflow solder connections
- ➤ RoHS Compliant
- ➤ Autoclave compliant JESD22 A-102
- > Thin package, easy mounting
- ➤ Simple, clearly marked electrical connections
- > Superior life span and reliability
- > Energy efficient
- ➤ Made in the USA



Typical Applications

- General Illumination Lighting
- ➤ Solar & Landscape Lighting
- ➤ Architectural Lighting
- ➤ Automotive & Marine Lighting
- ➤ Point of Purchase Lighting
- ➤ Signal & Marker Lighting
- Cabinet & Display Case Lighting
- ➤ Sign Lighting
- > Flashlights







©2009 LUXdrive, A Division of LEDdynamics, Inc. www.LUXdrive.com . Specifications subject to change without notice. Patents Pending June, 2009 - Rev 1.0





Thermal resistance specified is for blue, green, and white LUXEON® is a registered trademark of Lumileds, Inc.



High-Power LED Light Module

DATA SHEET Page 2 of 5

Luminous Flux

The TFFC Star K2 is available with a single emitter configuration. The color code and luminous flux figures are adapted from the LUXEON® K2 with TFFC Datasheet.

Typical Luminous Flux at LED Junction Temperature of 25°C

Part Number	Color	Typ. Lumens at 350mA	Typ. Lumens at 700mA	Min. Lumens at 1000mA	Typ. Lumens at 1500mA
5027-PWC-08	Cool White	85	150	180	250
5027-PWC-09	Cool White	95	170	200	275
5027-PWC-10	Cool White	105	185	220	300
5027-PWN-07	Neutral White	75	135	160	220
5027-PWN-08	Neutral White	85	150	180	250
5027-PWN-09	Neutral White	95	170	200	275
5027-PWW-06	Warm White	65	120	140	195
5027-PWW-07	Warm White	75	135	160	220
5027-PWW-08	Warm White	85	150	180	250

Custom units available upon request. Contact LUXdrive for additional details

See LUXEON $^\circ$ K2 with TFFC data sheet for more details

Part Number Identification



Temperature Ratings

Maximum Surface Temperature of Metal Core Board (required to maintain 70% light output after 50,000 hours)

Max Surface Temp.	Power	Current	
110°C	1.2W	350mA	
95°C	2.5W	700mA	
85°C	3.72W	1000mA	
Not recommended for long life	Not recommended for long life	1500mA	

Storage Temperature.....<185°C³
Recommended Operating Temperature (T_{opr}).....<120°C

See LUXEON K2 with TFFC data sheet for more details

©2009 LUXdrive, A Division of LEDdynamics, Inc. www.LUXdrive.com . Specifications subject to change without notice. Patents Pending June, 2009 - Rev 1.0



³Junction temperature



High-Power LED Light Module

DATA SHEET Page 3 of 5

Heat Sinking and Mounting

The TFFC Star K2 has 6 mounting points that use #4 screws for attachment to an appropriate heat sink. To ensure proper thermal management, the Star K2 should be affixed to an additional metal heat sink (copper or aluminum) using a thermal interface material, with the heat sink exposed to free air. Use an infrared thermometer (or similar instrument) to measure the surface temperature of the MetalCore printed circuit board to gauge heat sink performance per the chart below.

The TFFC Star $K2^{\mathbb{M}}$ MetalCore printed circuit board has a backing plate that is electrically isolated from the emitter. When selecting a thermal interface material, it is not required to be electrically insulative.

Drivers

LUXdrive offers a line of drivers designed for use with high-power LEDs modules such as the TFFC Star K2. The choice of driver will depend upon numer of LED modules to be driven, the input voltage source, and the desired forward drive current. See the full line of LUXdrive products at www.LUXdrive.com

Optics

The TFFC Star K2 can be fitted with a wide range of optics, offered by LUXdrive. Available lens holders are clear, but white or black can also be specified. There are four standard illumination patterns available: spot (5°), medium(15°), wide(25°) and oval (5° x 20°). See the diagrams on page 4 for examples of typical illumination patterns.



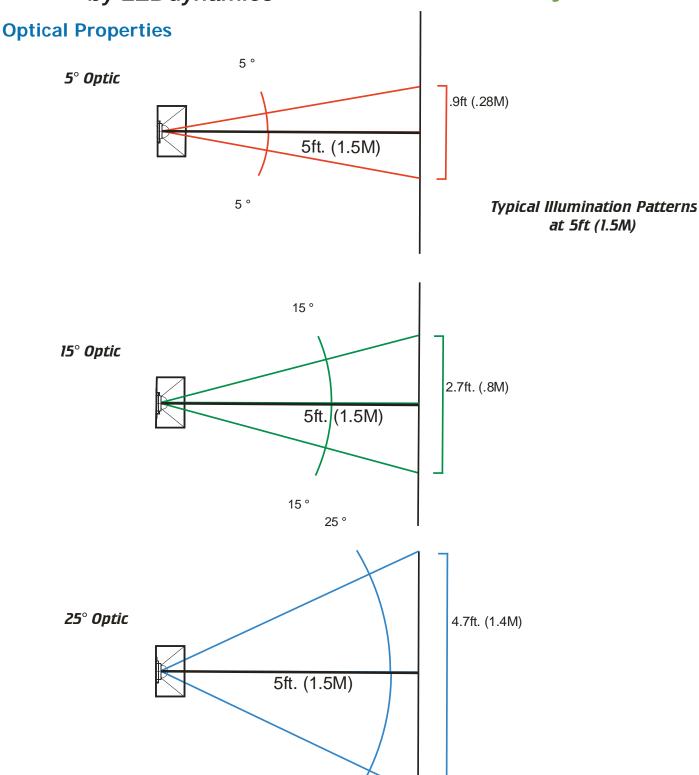
20mm optics and holders





High-Power LED Light Module

DATA SHEET Page 4 of 5



25°

©2009 LUXdrive, A Division of LEDdynamics, Inc. www.LUXdrive.com . Specifications subject to change without notice. Patents Pending June, 2009 - Rev 1.0



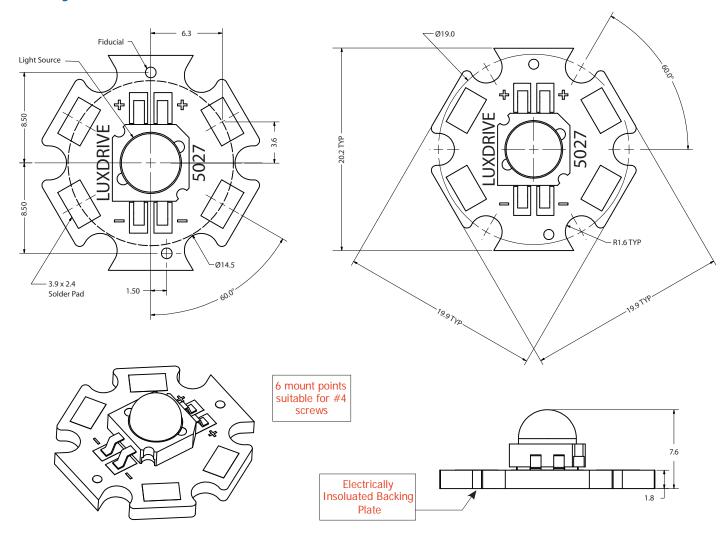




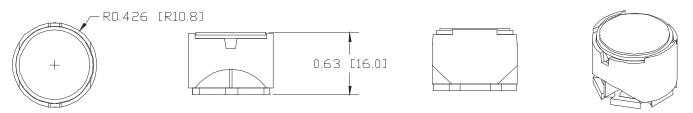
High-Power LED Light Module

DATA SHEET Page 5 of 5

Physical Dimensions



Typical Physical Dimensions of TFFC 5027 Star K2



Typical Physical Dimensions of Star K2 with Optional 20mm Optics Holder

 $@2009\ LUX drive, A\ Division\ of\ LED dynamics, Inc.\ www.LUX drive.com\ .$ Specifications subject to change without notice. Patents Pending June, 2009 - Rev 1.0



