CMKT3920

SURFACE MOUNT SILICON DUAL, SMALL SIGNAL NPN SWITCHING TRANSISTOR



FEATURES:

 ULTRAmini™ space saving package containing two 3920 NPN transistors



www.centralsemi.com

DESCRIPTION:

The Central Semiconductor CMKT3920 (two single NPN transistors) is a dual combination in a space saving SOT-363 ULTRAmini™ package, designed for small signal general purpose amplifier and switching applications.

MARKING CODE: K20

APPLICATIONS:

- Load switching
- Small signal amplification
- · Lamp and relay drivers
- MOSFET gate drive

MAXIMUM RATINGS: (TA=25°C)	SYMBOL		UNITS
Collector-Base Voltage	V_{CBO}	60	V
Collector-Emitter Voltage	VCEO	50	V
Emitter-Base Voltage	V_{EBO}	7.0	V
Continuous Collector Current	l _C	200	mA
Power Dissipation	P_{D}	350	mW
Operating and Storage Junction Temperature	T _{J,} T _{stg}	-65 to +150	°C
Thermal Resistance	Θ_{JA}	357	°C/W

ELECTRICAL CHARACTERISTICS PER TRANSISTOR: (T_A=25°C unless otherwise noted)

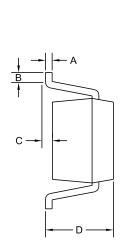
SYMBOL I _{CBO}	TEST CONDITIONS V _{CB} =60V	MIN A	MAX 100	MNITS nA
I _{EBO}	V _{EB} =7.0V		100	nA
BV_{CBO}	I _C =50μA	60		V
BV_{CEO}	I _C =1.0mA	50		V
BVEBO	I _E =50μA	7.0		V
V _{CE} (SAT)	I _C =50mA, I _B =5.0mA		0.4	V
V _{BE(SAT)}	I _C =50mA, I _B =5.0mA		0.95	V
hFE	V _{CE} =6.0V, I _C =1.0mA	120	560	
f _T	V_{CE} =20V, I_{C} =10mA, f=100MHz	300		MHz
C_{ob}	V_{CB} =12V, I_E =0, f=1.0MHz		3.5	pF

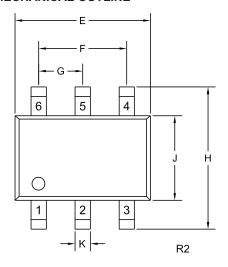
CMKT3920

SURFACE MOUNT SILICON **DUAL, SMALL SIGNAL** NPN SWITCHING TRANSISTOR

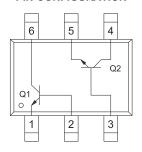


SOT-363 CASE - MECHANICAL OUTLINE





PIN CONFIGURATION



LEA	D	C	O	D	E	

- 1) Emitter Q1 2) Base Q1

- 3) Base Q2 4) Collector Q2
- 5) Emitter Q2
- 6) Collector Q1

MARKING CODE: K20

DIMENSIONS				
	INCHES		MILLIMETERS	
SYMBOL	MIN	MAX	MIN	MAX
Α	0.004	0.010	0.10	0.25
В	0.005	-	0.12	-
С	0.000	0.004	0.00	0.10
D	0.031	0.043	0.80	1.10
Е	0.071	0.087	1.80	2.20
F	0.051		1.30	
G	0.026		0.65	
Н	0.075	0.091	1.90	2.30
J	0.043	0.055	1.10	1.40
K	0.006	0.012	0.15	0.30

SOT-363 (REV: R2)

R1 (5-January 2012)

OUTSTANDING SUPPORT AND SUPERIOR SERVICES



PRODUCT SUPPORT

Central's operations team provides the highest level of support to insure product is delivered on-time.

- Supply management (Customer portals)
- · Inventory bonding
- · Consolidated shipping options

- · Custom bar coding for shipments
- · Custom product packing

DESIGNER SUPPORT/SERVICES

Central's applications engineering team is ready to discuss your design challenges. Just ask.

- Free quick ship samples (2nd day air)
- Online technical data and parametric search
- SPICE models
- · Custom electrical curves
- Environmental regulation compliance
- · Customer specific screening
- · Up-screening capabilities

- · Special wafer diffusions
- · PbSn plating options
- Package details
- · Application notes
- · Application and design sample kits
- · Custom product and package development

CONTACT US

Corporate Headquarters & Customer Support Team

Central Semiconductor Corp. 145 Adams Avenue Hauppauge, NY 11788 USA Main Tel: (631) 435-1110

Main Fax: (631) 435-1824 Support Team Fax: (631) 435-3388

www.centralsemi.com

Worldwide Field Representatives: www.centralsemi.com/wwreps

Worldwide Distributors:

www.centralsemi.com/wwdistributors

For the latest version of Central Semiconductor's **LIMITATIONS AND DAMAGES DISCLAIMER**, which is part of Central's Standard Terms and Conditions of sale, visit: www.centralsemi.com/terms

www.centralsemi.com (000)